SPACE- AND MIL-AERO GRADE FPC IPC-6012 / 6013 SPECIALIZING IN CLASS III, TYPES 1-4



Long-Length Flexible Printed Circuit Assemblies, 3 to 8 feet



Glenair Fairway-Flex[™] is a long-length, space- and mil-aero grade flexible printed circuit solution incorporating Glenair's broad range of innovative small form-factor circular and rectangular PC-tail connectors.

6

Glenair in-house 8X4 ASC autoclave and reel-toreel imaging equipment enables one-piece
construction of extra long "Fairway-Flex"
FPCs with up to four layers circuit
layers and industry-leading
Kapton dielectric substrates.



- Turnkey: from design to prototype to volume production
- Rapid prototye process includes 3-D "paper doll" fitcheck mockups with copperclad DuPont™ Kapton® to simulate actual flexibility
- EMI/RFI Shielding with solid or patterned shield planes, and/or with shielded I/O interconnects
- Configurations include singlesided, double-sided, and multilayered
- Point-to-point and multibranch assemblies
- ISO 9001, AS9100 certified

LONG-LENGTH

Flexible Printed Circuit Assemblies



Fairway-Flex Signature Long-Length FPC

TECHNOLOGY OVERVIEW: FAIRWAY-FLEX

Replacing long-length wire bundle assemblies with high-density flex circuitry ensures optimal size and weight reduction, eliminates wiring errors resulting in faster, error-free on-site installation and assembly. Long-length Fairway-Flex assemblies offer better resistance to high levels of vibration and shock, and up to 1 million flex and duty cycles. Fairway-Flex designs offer both single- and double-sided connector mounting and 3D circuit routing within equipment enclosures, LRUs, and the aircraft or space fuselage.

Fairway-Flex assemblies may be equipped with hard mount points and stiffeners as required, as well as the ability to implement flex-to-install designs that combine PCB boards and flex circuitry



A key step in the conceptualization of most flex assemblies is the **selection** of I/O and board-level PCB connectors. Glenair manufactures the industry's most complete range of rectangular and circular PCB connectors for turnkey incorporation into flex assembly designs. Note that this lineup includes both industry-standard solutions such as D-Subs, Micro-Ds and Nanos, but also Glenair signature solutions such as the Series 79 Micro-Crimp, that offer better-than-QPL performance.

INTEGRATED PCB/FLEX SPECIFICATION STANDARDS



The following tables describe Glenair Fairway-Flex manufacturing formats and specifications. Glenair recommends commercial customers follow IPC-6012/6013 specification standards. Military customers may alternatively cite specifications IAW MIL-PRF-31032. 5. Vias for interconnect mounting and signal translation between layers to be located on far ends of extended length flex. For vias in center body of extended length flex—or for other non-standard requirements, consult factory.

Fairway-Flex™ Assemblies

Design Formats	PADS • PADS PRO • Pro E / Creo • SolidWorks • Autodesk Inventor • CAM 350 • Altium • Valor • POLAR • XPedition
Manufacturing Formats	DXF • Gerber • ODB++ • IPC 2581
Layer Count	Max typ. up to 4
Termination	Thru hole • Reverse bare • Floating fingers • ZIF Termination
Conductor Width/Space	Lines: .010" • Spacing: .010" (design-dependent)
Bend Radius (military)	Single Metal Layer: 4–6X overall flex thickness• Double Metal Layers: 6–10X overall flex thickness • Multi Layer Metal: 12–15X overall flex thickness
Materials / Tg	Substrate: DuPont™ Kapton® polyimide flex adhesive and adhesiveless -60°C to 125°C Cover layer: DuPont™ Kapton® Stiffener: FR4 or DuPont™ Kapton® (metal stiffeners available upon request) Conductor: Copper, 1/4 ounce to 2 ounce High-temperature materials and more available
Surface Finish	ENIG • HASL • Immersion Tin and Silver • Soft and Hard Gold
Specs and Quality Management	IPC-6013 Class I, II, III, types 1-3 • ISO 9001, AS 9100J-STD-001 Space

© 2022 Glenair, Inc • 1211 Air Way, Glendale, CA 91201 • 818-247-6000 • www.glenair.com • U.S. CAGE code 06324 • Flex Circuit Assemblies • Dimensions in Inches (millimeters) are subject to change without notice.

Flex, Rigid Flex, and Rigid PCB Assemblies



Application / design options

Application / design options

TURNKEY



GROUND PLANES AND SHIELDS

Managing EMI emissions and signal line impedance are critical aspects of flex circuit design. Effective use of ground / shield planes, appropriate connector interfaces, and matched-impedance flex circuits delivers optimal high-speed signal integrity.



Full copper shield




Connector-to-flex shielding (soldered pin insert)



Cross-hatch mesh shield



Stitched vias



Hybrid solid/mesh



Polyimide-bared for contact grounding



Silver epoxy



Black Tatsua

STRAIN RELIEF OPTIONS FOR FLEX AND RIGID FLEX



Reinforcing "wings"



Stiffeners at critical assembly points




Reinforced solder joint with potting




Molded epoxy encapsulant

RIGID FLEX MOUNTING POINTS FOR IMPROVED VIBRATION AND SHOCK RESISTANCE







Typical examples of rigid flex mounting points in connectorized flex circuit assemblies

FLEX, RIGID FLEX, AND PCBA CONNECTOR TERMINATION OPTIONS









Flex, Rigid Flex, and Rigid PCB Assemblies





Encapsulating



ZIF (zero insertion force

FLEX AND RIGID FLEX I/O CONNECTOR OPTIONS



Environmentally sealed rectangular I/O interface



Ruggedized MT fiber optic I/O circular



circular: SuperNine D38999



Dual-gang modular I/O: Series 20 Super-Twin



Micro miniature aerospacegrade circular: Mighty Mouse




Series 970 PowerTrip power connector I/O



EMI shrouded precision-

Micro miniature push-pull QDC I/O

MULTILAYER AND DOUBLE-SIDED FLEX AND RIGID-FLEX DESIGN OPTIONS



Multilayer rigid-flex circuit assemblies—up to 27 layers—offer increased circuit density



while still maintaining the medium's dynamic 3D flex characteristics circuit density and power handling

Flex, Rigid Flex, and Rigid PCB Assemblies



Rectangular PC-tail connectors potted, sealed, and conformal-coating compatible

SERIES 28 HIPER-D M24308 HIGH-PERFORMANCE ENVIRONMENTAL PCB CONNECTORS



280-022 straight PC tail pin connector



280-023 straight PC tail socket connector



280-024 right-angle PC tail pin connector



280-025 right-angle PC tail socket connector



280-026 straight PC tail pin connector, low-profile



280-027 straight PC tail socket connector, low-profile



280-028 right-angle PC tail



280-029 right-angle PC tail pin connector, low-profile socket connector, low-profile



280-050 combo straight PC tail pin connector



280-051 combo straight PC tail socket connector



280-052 combo right-angle PC tail pin connector



280-053 combo right-angle PC tail socket connector



280-054 combo straight PC tail



280-055 combo straight PC tail pin connector, low-profile socket connector, low-profile pin connector, low-profile



280-056 combo right-angle PC tail

SERIES 79 HIGH-PERFORMANCE MICRO-CRIMP ENVIRONMENTAL PCB CONNECTORS



790-028 straight PC tail panel receptacle



790-043 straight PC tail free-standing receptacle



790-029 straight PC tail panel plug



790-044 straight PC tail free-standing plug



790-042 Right angle PCB panel-mount hybrid coax

TURNKEY

Flex, Rigid Flex, and Rigid PCB Assemblies



Rectangular PC-tail connectors potted, sealed, and conformal-coating compatible

ALPHALINK • SERIES 791 • SERIES 792 HIGH-PERFORMANCE RECTANGULAR PCB ENVIRONMENTAL CONNECTORS



171-134 AlphaLink SL connector with spring-loaded contacts



GSTT-PF HD Stacker top-of-stack flex



GTBA/GTBB-SF MIL-DTL-55302 type flex vertical PCB



791-015/-011 Series 791 straight and 90° scoop-proof panel-mount with grounding fingers



792-006, -010 Straight and 90° high-speed El Ochito

MIL-DTL-83513 MICRO-D AND HIGH-SPEED MICRO-D ENVIRONMENTAL PCB CONNECTORS



MWDM-B **MWDM-BR** vertical and 90° mount thru-hole PCB



MWDM-CBS MWDM-CBR vertical and 90° mount thru-hole condensed PCB



GMR75 GMR75C Condensed board, .075" pitch vertical and 90° PCB



GHS4-M VersaLink high-speed Micro-D right angle PCB



GHSM-HBR High-Speed Micro-D right angle PCB

MIL-DTL-32139 NANOMINIATURE AND GMMD ENVIRONMENTAL PCB CONNECTORS



890-006/-007 single-row vertical PCB plugs / receptacles



890-008/-009 single-row right angle PCB plugs / receptacles



891-006/-007 dual-row vertical PCB plugs / receptacles



891-008/-009 dual-row right angle PCB plugs / receptacles



high-speed micro with nano TwistPin contacts

HERMETIC RECTANGULAR GLASS-TO-METAL SEAL PCB CONNECTORS



790-066 Series 79 hermetic PCB connectors



280-012H HiPer-D hermetic PCB connectors



177-140H Micro-D solder-mount hermetic PCB connectors



177-705H Micro-D rear panel-mount hermetic PCB connectors



QPL M24308/9 D-Subminiature straight thru-hole PCB hermetic

Flex, Rigid Flex, and Rigid PCB Assemblies



Circular PC-tail connectors potted, sealed, and conformal-coating compatible

SUPERNINE® D38999 SERIES III ENVIRONMENTAL PCB CONNECTORS



233-207 flush-flange receptacle



stepped contact receptacle



short standoff receptacle



threaded standoff receptacle



233-211 dual flange receptacle

SUPERNINE® D38999 SERIES III ENVIRONMENTAL PCB SPECIALS



233-218 high-speed hybrid with threaded standoffs



233-218 high-speed wall mount with El Ochito® contacts



240-383D dual-flange wall-mount EMI filter connector



050-335 opto-electronic jam nut with threaded standoff



257-859 PCB receptacle with compliant pin contacts

SUPERNINE® D38999 SERIES III GLASS- AND LIGHTWEIGHT ENCAPSULANT-SEALED PCB HERMETICS



233-100-H2 box mount receptacle



233-100-H5 solder mount receptacle



233-100-H7 jam nut mount receptacle



233-254 high-speed hermetic jam nut receptacle



233-250 **CODE-RED lightweight** hermetic jam nut receptacle

MIL-DTL-38999 SERIES I, II, III, AND IV QPL GLASS-SEALED PCB CONNECTORS—CLASS N, Y, AND H (SPACE-GRADE) HERMETIC



231-100-H0, H7, H5 Series I scoop-proof bayonet



232-100-H0, H2, H5, H7 Series II low-profile bayonet



233-100-H2, H5, H7, H8 Series III triple-start



234-100-H2, H7, H5, H8 Series IV scoop-proof breech-lock

TURNKEY

Flex, Rigid Flex, and Rigid PCB Assemblies



Circular PC-tail connectors potted, sealed, and conformal-coating compatible

SERIES 80 MIGHTY MOUSE MICRO MINIATURE ENVIRONMENTAL PCB CONNECTORS



Series 800 UN thread



Series 801 double-start thread



Series 803 bayonet-lock



Series 804 push-pull QDC



Series 805 triple-start

SERIES 88 SUPERFLY AND M32139-TYPE NANOMINIATURE CIRCULAR ENVIRONMENTAL PCB CONNECTORS



SuperFly 880-041R • 880-037R QDC vertical and 90° receptacle



881-019R • 881-020R threaded vertical and 90° receptacle



Nanominiature 893-008 • 893-009



Nanominiature 893-010 • 893-011 breakaway and threaded straight breakaway and threaded right-angle

SERIES 806 MIL-AERO MICRO MINIATURE ENVIRONMENTAL PCB CONNECTORS



806-021 • 806-022 **Environmental**



806-058 High-frequency coax



806-039 • 806-040 High-speed El Ochito



240-806-21 EMI/RFI filter



806-025, -026 glass 806-028,-043 lightweight Hermetic

SUPERSEAL RJ45 / USB ENVIRONMENTAL PCB CONNECTORS



Series 80 Mighty Mouse Series IPT 26482 type SuperSeal



SuperSeal



SuperSeal



SuperSeal