REVISIONS								
SYM	DESCRIPTION	DATE	APPROVED					
	PRELIMINARY RELEASE	11/19/19	MKH					
A	RELEASE TO PRODUCTION	02/26/21	MKH					
В	DCN 90860: UPDATE TERMINATION PLATING CODE	03/24/22	MKH					

	HOW TO ORDER						
SAMPLE PART NUMBER	GTBA	-   20	S	SF	058	- X	- 48
SERIES	GTBA - PCB CONNECTOR WITH MOUNTING EARS, .100" SPACING						
(I BAY) CONTACT LAYOUT	10, 14, 20, 24, 26, 30, 36, 40, 44, 50, 54, 56, 60, 66, 70 (SEE FIGURE	)					
(2 BAY)	90, 100, 120 (SEE FIGURE 2)						
CONTACT TYPE	S - SOCKET		_				
TERMINATION TYPE	SF - FLEX VERTICAL			_			
TERMINAL LENGTH (SEE DETAIL VIEWS	LENGTH IN INCHES ±.010						
FOR AVAILABLE OPTIONS)	.058						
HARDWARE OPTION <sup>2</sup>	OMIT FOR NONE						
	X - GUIDESET, FULL ROUND Y-# - GUIDESET, POLARIZED F - FIXED JACKSET S - TURNING JACKSET, SLOTTED HEAD H - TURNING JACKSET, HEX HEAD M - TURNING JACKSET, SLOTTED HEAD, MEDIUM LONG L - TURNING JACKSET, SLOTTED HEAD, LONG EX - EXTENDED GUIDESET, FULL ROUND EY-# - EXTENDED GUIDESET, POLARIZED EF - EXTENDED FIXED JACKSET						
GOLD-PLATED TERMINAL MOD CODE	THESE CONNECTORS ARE SOLDER-DIPPED IN 60/40 TIN-LEAD SOLDER. TO DELETE THE SOLDER DIP AND CHANGE TO GOLD-PLATED TERMINALS, ADD CODE	5   3					
SEE GTB-1000 FOR	TERMINATION TYPE DETAILS.						
SEE GTB-1001 FOR	HARDWARE OPTION DETAILS.						

## <u>Performance Specifications:</u>

Current Rating - 5 AMP

- 1000 VAC Sea Level

Insulation Resistance - 5000 Megohms Minimum @ 500 VDC

Contact Resistance - 10 Milliohms

Operating Temperature - -65° C. to +125°C.
Mating Force (Max) - (4 Ounces) X (# of Contacts)

Durability - 500 Mating Cycles

## Materials and Finishes:

Insulator - Polyphenylene Sulfide (PPS)
Contacts - Copper Alloy, Gold over Nickel Plating
Hardware - Copper Alloy, Nickel Plated and/or
300 Series Stainless Steel, Passivated

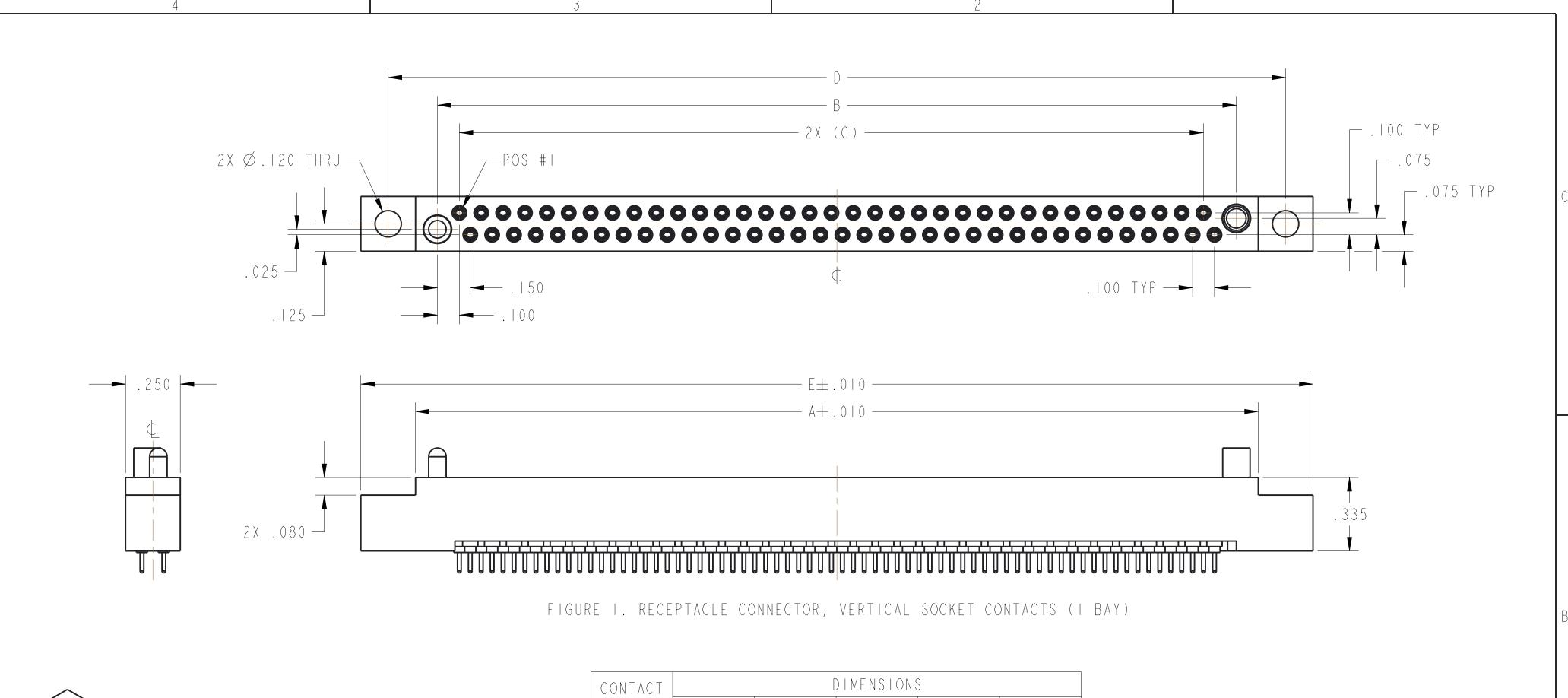
THIS COPYRIGHTED DOCUMENT IS THE PROPERTY OF GLENAIR, INC. AND IS FURNISHED ON THE CONDITION THAT IT IS NOT TO BE DISCLOSED, REPRODUCED IN WHOLE OR IN PART, OR USED TO SOLICIT QUOTATIONS FROM COMPETITIVE SOURCES, OR USED FOR MANUFACTURE BY ANYONE OTHER THAN GLENAIR, INC WITHOUT THE WRITTEN PERMISSION FROM GLENAIR, INC. THE INFORMATION HEREIN HAS BEEN DEVELOPED AT GLENAIR'S EXPENSE AND MAY BE USED FOR ENGINEERING EVALUATION AND INCORPORATION INTO TECHNICAL SPECIFICATIONS AND OTHER DOCUMENTS WHICH SPECIFY PROCUREMENT OF PRODUCTS FROM GLENAIR, INC. DRAWN DFC | 11/19/19 GLENAIR, INC. UNLESS OTHERWISE SPECIFIED DIMENSIONS ARE IN INCHES CHECK | MKH | II/I9/I9 ENGR MKH | | 1 | 1 | 9 | 1 9 1211 AIR WAY, GLENDALE, CALIFORNIA 91201 TOLERANCES: TITLE FRACTIONS  $\pm 1/16$ PCB CONNECTOR, 22 AWG SYMMETRY ¢ ±.002 STRAIGHT RCPT W/ MOUNTING EARS RADII  $\pm .005$ . X ±. | FLEX VERTICAL, .100" SPACING . X X  $\pm$  . O I DECIMALS  $. XXX \pm .005$ CODE IDENT. NO. SIZE DWG NO . X X X X  $\pm$  . 00 | 0 ANGLES ±2° 06324 **GTBA-SF** В DO NOT SCALE THIS DRAWING RELEASE DATE 12/27/19

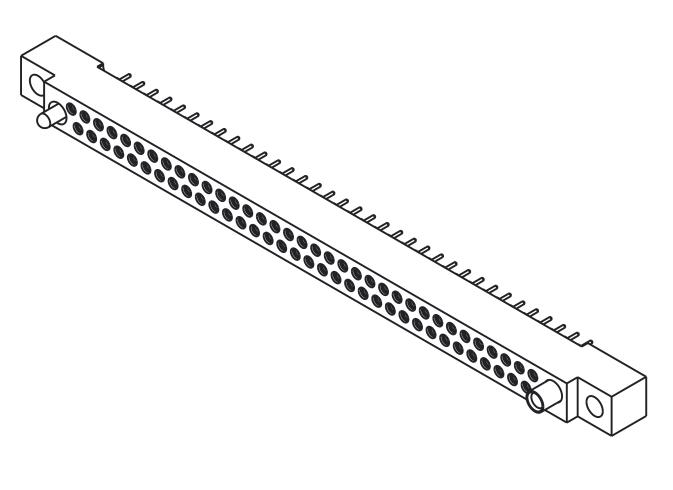
P/C 98

ORIGINAL RELEASE DATE

WEIGHT: N/A

SHEET | OF 3





CONTACT	DIMENSIONS						
LAYOUT	A	В	C	D	E		
10	. 850	. 650	. 400	1.100	1.350		
4	1.050	. 850	. 600	1.300	1.550		
20	1.350	1.150	. 900	1.600	1.850		
2 4	1.550	1.350	1.100	1.800	2.050		
26	1.650	1.450	1.200	1.900	2.150		
30	1.850	1.650	1.400	2.100	2.350		
36	2.150	1.950	1.700	2.400	2.650		
40	2.350	2.150	1.900	2.600	2.850		
4 4	2.550	2.350	2.100	2.800	3.050		
50	2.850	2.650	2.400	3.100	3.350		
54	3.050	2.850	2.600	3.300	3.550		
56	3.150	2.950	2.700	3.400	3.650		
60	3.350	3.150	2.900	3.600	3.850		
66	3.650	3.450	3.200	3.900	4.150		
70	3.850	3.650	3.400	4.100	4.350		

NOTES: UNLESS OTHERWISE SPECIFIED...

I. ASSEMBLY TO BE IDENTIFIED WITH GLENAIR NAME, CAGE CODE, P/N, AND DATE CODE. NUMBERS INDICATING THE FIRST AND LAST PÓSITIÓN AND EVERY FOURTH CONTACT POSITION IN BETWEEN SHALL BE MARKED ON THE SIDE OF THE CONNECTOR.

REFER TO DRAWING GTB-1003 FOR STRAIGHT PCB LAYOUT PATTERNS

THIS COPYRIGHTED DOCUMENT IS THE PROPERTY OF GLENAIR, INC. AND IS FURNISHED ON THE CONDITION THAT IT IS NOT TO BE DISCLOSED, REPRODUCED IN WHOLE OR IN PART, OR USED TO SOLICIT OUDTATIONS FROM COMPETITIVE SOURCES, OR USED FOR MANUFACTURE BY ANYONE OTHER THAN GLENAIR, INC WITHOUT THE WRITTEN PERMISSION FROM GLENAIR, INC. THE INFORMATION HEREIN HAS BEEN DEVELOPED AT GLENAIR'S EXPENSE AND MAY BE USED FOR ENGINEERING EVALUATION AND INCORPORATION INTO TECHNICAL SPECIFICATIONS AND OTHER DOCUMENTS WHICH SPECIFY PROCUREMENT OF PRODUCTS FROM GLENAIR, INC.

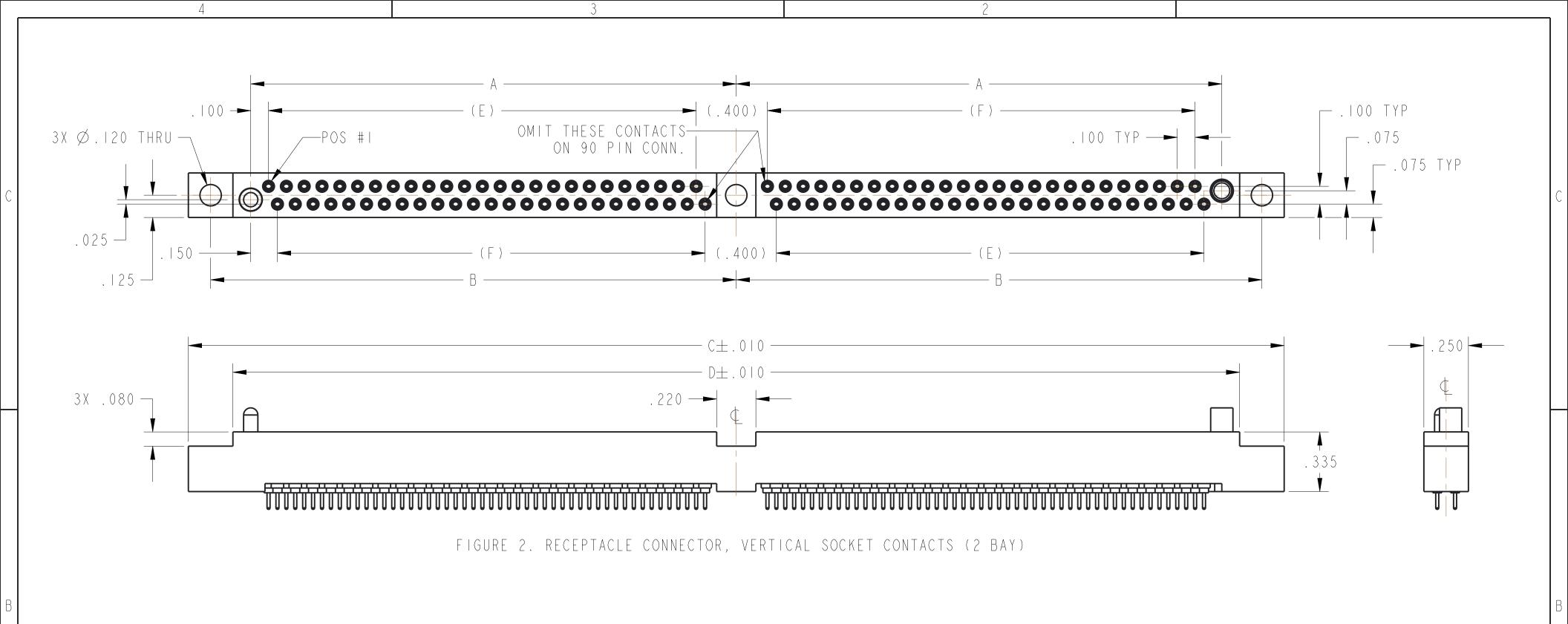
## **GLENAIR, INC.** 1211 AIR WAY, GLENDALE, CALIFORNIA 91201

TITLE

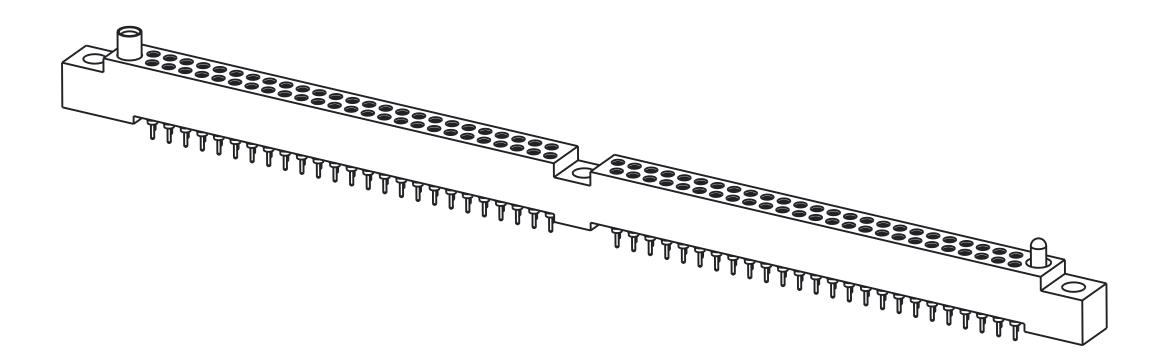
PCB CONNECTOR, 22 AWG STRAIGHT RCPT W/ MOUNTING EARS FLEX VERTICAL, .100" SPACING

CODE IDENT. NO. SIZE DWG NO 06324 **GTBA-SF** B

SHEET 2 OF 3 SCALE: N/A WEIGHT: N/A



CONTACT	DIMENSIONS							
LAYOUT	A	В	C	D	E	F		
90	2.475	2.700	5.650	5.150	2.200	2.100		
100	2.725	2.950	6.150	5.650	2.400	2.400		
120	3.225	3.450	7.150	6.650	2.900	2.900		



NOTES: UNLESS OTHERWISE SPECIFIED...

I. ASSEMBLY TO BE IDENTIFIED WITH GLENAIR NAME, CAGE CODE, P/N, AND DATE CODE. NUMBERS INDICATING THE FIRST AND LAST POSITION AND EVERY FOURTH CONTACT POSITION IN BETWEEN SHALL BE MARKED ON THE SIDE OF THE CONNECTOR.

STRAIGHT PCB LAYOUT PATTERNS

THIS COPYRIGHTED DOCUMENT IS THE PROPERTY OF GLENAIR, INC. AND IS FURNISHED ON THE CONDITION THAT IT IS NOT TO BE DISCLOSED, REPRODUCED IN WHOLE OR IN PART, OR USED TO SOLICIT OUDTATIONS FROM COMPETITIVE SOURCES, OR USED FOR MANUFACTURE BY ANYONE OTHER THAN GLENAIR, INC WITHOUT THE WRITTEN PERMISSION FROM GLENAIR, INC. THE INFORMATION HEREIN HAS BEEN DEVELOPED AT GLENAIR'S EXPENSE AND MAY BE USED FOR ENGINEERING EVALUATION AND INCORPORATION INTO TECHNICAL SPECIFICATIONS AND OTHER DOCUMENTS WHICH SPECIFY PROCUREMENT OF PRODUCTS FROM GLENAIR, INC.

## **GLENAIR, INC.**

1211 AIR WAY, GLENDALE, CALIFORNIA 91201

PCB CONNECTOR, 22 AWG STRAIGHT RCPT W/ MOUNTING EARS FLEX VERTICAL, .100" SPACING

CODE IDENT. NO. SIZE DWG NO 06324 **GTBA-SF** B

WEIGHT: N/A

SHEET 3 OF 3

TITLE

SCALE: N/A