


SERIES 89 Circular Connectors



Front Panel Mount, Breakaway Receptacle with Insulated Wire - How to Order



Glenair Front Panel Mount Breakaway Receptacle

Connectors feature gold alloy TwistPin contacts, offering premium performance and reliability for demanding applications. Available with or without backshell. Backshell option available with shrink boot or overmolding.

Choose Aluminum or Stainless Steel Shells in 6 layouts from 4 to 55 contacts. These connectors are intermateable with nanominiature plug connectors 892-007.

How To Order											
Sample Part Number		892	-000	-02	1-7	N	A2	-0	A	7	-12
Series	892 = Nano Circular with Insulated Wire										
Shell Style	000 = Front Panel Mount Breakaway Receptacle		-								
Accessory	01 = No Backshell 02 = With Backshell 03 = Overmolded 04 = Shrink Boot										
Shell Size/ Contact Arrangement	1-4 = Shell Size 1 with 4 contacts3-37 = Shell Size 3 with 37 contacts1-7 = Shell Size 1 with 7 contacts4-44 = Shell Size 4 with 44 contacts2-19 = Shell Size 2 wih 19 contacts4-55 = Shell Size 4 with 55 contactsSee Receptacle Mating Face View and Contact Layout Table										
Polarization	N = Normal A = Alternate										
Shell Material/Finish	A2 = Aluminum/Electroless NickelS1 = Stainless Steel/Zinc Cobalt (Black)A5 = Aluminum/Gold Over NickelS2 = Stainless Steel/Passivated										
Wire Gauge	0 = 30 AWG 2 = 32 AWG										
Wire Type	 A = Ultra Lightweight XLETFE Insulation, Silver Coated Ult B = Extruded PTFE Insulation, Silver Coated Copper NEMA C = Cross Linked Modified ETFE Insulation, Silver Coated F #32 AWG) 	HP3-ET	(MIL-W	-16878	/6)				,		
Wire Color	1 = White 2 = Yellow 7 = 10 Color Repeating (Wire Type A is striped, Types B and C are solid colors)										
Wire Length (Inches)	12 = 12.00 + 1.00 Inches; as required in one inch increments.										

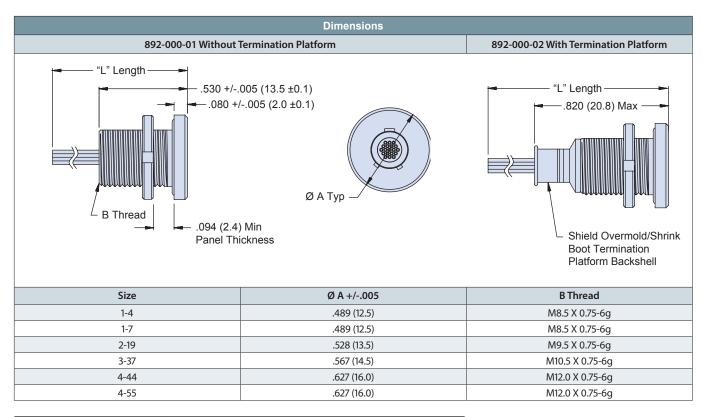
Circular Receptacle Mating Face View and Contact Layout						
Size 1-4 4 Contacts	Size 1-7 7 Contacts	Size 2-19 19 Contacts	Size 3-37 37 Contacts	Size 4-44 44 Contacts	Size 4-55 55 Contacts	
	$5 - \frac{2}{6} + \frac{1}{6} + $	$\begin{array}{c} 3 \\ 7 \\ 12 \\ 6 \\ 7 \\ 7 \\ 7 \\ 7 \\ 7 \\ 7 \\ 7 \\ 7 \\ 7 \\ 7$	$\begin{array}{c} 9 \\ 15 \\ 15 \\ 22 \\ 9 \\ 9 \\ 9 \\ 9 \\ 9 \\ 9 \\ 9 \\ 10 \\ 10 \\ 10 \\ 23 \\ 37 \\ 34 \\ 9 \\ 23 \\ 37 \\ 34 \\ 9 \\ 23 \\ 37 \\ 34 \\ 9 \\ 23 \\ 37 \\ 34 \\ 9 \\ 23 \\ 37 \\ 34 \\ 9 \\ 23 \\ 37 \\ 34 \\ 9 \\ 23 \\ 37 \\ 34 \\ 9 \\ 23 \\ 37 \\ 34 \\ 9 \\ 37 \\ 34 \\ 37 \\ 37 \\ 34 \\ 37 \\ 37 \\ 37 \\ 37 \\ 37 \\ 37 \\ 37 \\ 37$	$\begin{array}{c} 11 \\ 18 \\ 26 \\ 39 \\ 44 \\ 40 \end{array}$	$\begin{array}{c} 9 \\ 16 \\ 24 \\ 0 \\ 0 \\ 0 \\ 0 \\ 0 \\ 0 \\ 0 \\ 0 \\ 0 \\ $	

© 2016 Glenair, Inc • 1211 Air Way, Glendale, CA 91201 • 818-247-6000 • www.glenair.com • Series 89 Nanominiature Catalog U.S. CAGE code 06324/0CA77 • Dimensions in Inches (millimeters) are subject to change without notice.

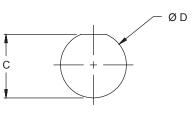
SERIES 89



Incho Front Panel Mount, Breakaway Receptacle with Insulated Wire - Dimensions



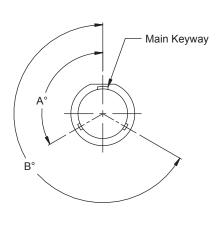
Front Panel Mount Panel Cut-Out						
Size	C +.002 /001	ØD +.002 /001				
1-4	.320 (8.2)	.340 (8.6)				
1-7	.320 (8.2)	.340 (8.6)				
2-19	.359 (9.2)	.380 (9.7)				
3-37	.399 (10.2)	.420 (10.7)				
4-44	.457 (11.7)	.479 (12.2)				
4-55	.457 (11.7)	.479 (12.2)				



NOTES:

- 1. Material/finish
 - Shell/spanner nut/backshell see part number breakdown
 - Insulator LCP/na
 - Socket contacts gold alloy
 - O-rings fluorosilicone/na
 - Internal latching spring stainless steel/ gold plate

Keyway Positions						
Size	Polarization	A°	B°			
1-4	N	150	210			
	A	75	210			
1-7	N	95	230			
	A	140	275			
2.10	N	150	210			
2-19	A	75	210			
3-37	N	150	210			
3-3/	A	75	210			
4-44	N	150	210			
	A	75	210			
4-55	N	95	230			
4-55	A	140	275			



© 2016 Glenair, Inc • 1211 Air Way, Glendale, CA 91201 • 818-247-6000 • www.glenair.com • Series 89 Nanominiature Catalog U.S. CAGE code 06324/0CA77 • Dimensions in Inches (millimeters) are subject to change without notice.