


SERIES 89 Circular Connectors



Inline, Breakaway Receptacle with Insulated Wire How to Order



Glenair Inline Breakaway Receptacle Connectors feature gold alloy TwistPin contacts, offering premium performance and reliability for demanding applications. Available with or without backshell. Backshell option available with shrink boot or overmolding.

Choose Aluminum or Stainless Steel Shells in 6 layouts from 4 to 55 contacts. These connectors are intermateable with nanominiature plug connectors 892-007.

How To Order						
Sample Part Number	892 -004 -02 1-7 N A2	-0	Α	7	-12	
Series	892 = Nano Circular with Insulated Wire					
Shell Style	004 = In-Line Breakaway Receptacle					
Accessory	01 = No Backshell02 = With Backshell03 = Overmolded04 = Shrink Boot					
Shell Size/Contact Arrangement	1-4 = Shell Size 1 with 4 contacts3-37 = Shell Size 3 with 37 contacts1-7 = Shell Size 1 with 7 contacts4-44 = Shell Size 4 with 44 contacts2-19 = Shell Size 2 wih 19 contacts4-55 = Shell Size 4 with 55 contactsSee Receptacle Mating Face View and Contact Layout Table					
Polarization	N = Normal A = Alternate					
Shell Material/Finish	A2 = Aluminum/Electroless NickelS1 = Stainless Steel/Zinc Cobalt (Black)A5 = Aluminum/Gold Over NickelS2 = Stainless Steel/Passivated					
Wire Gauge	0 = 30 AWG 2 = 32 AWG					
Wire Type	 A = Ultra Lightweight XLETFE Insulation, Silver Coated Ultra High Strength Copper. (Not available in #32 AWG) B = Extruded PTFE Insulation, Silver Coated Copper NEMA HP3-ETX (MIL-W-16878/6) C = Cross Linked Modified ETFE Insulation, Silver Coated High Strength Copper. MIL-W-22759/33 (Not available in #32 AWG) 					
Wire Color	1 = White 2 = Yellow 7 = 10 Color repeating (Wire type A is striped, types B and C are solid colors)					
Wire Length (Inches)	i) 12 = 12.00 + 1.00 Inches; as required in one inch increments.					

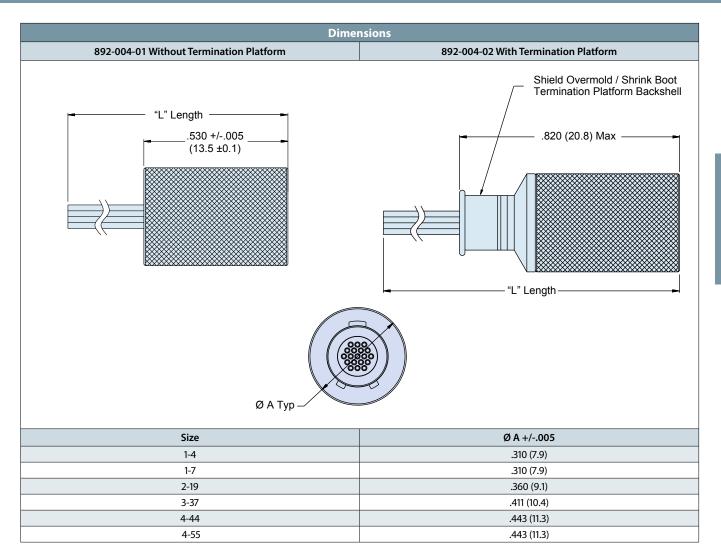
Receptacle Mating Face View and Contact Layout								
Size 1-4 4 Contacts	Size 1-7 7 Contacts	Size 2-19 19 Contacts	Size 3-37 37 Contacts	Size 4-44 44 Contacts	Size 4-55 55 Contacts			
	$5 - \frac{2}{6} + \frac{1}{6} + $	$ \begin{array}{c} 3 & 1 \\ 7 & 0 & 0 \\ 12 & 0 & 0 & 0 \\ 16 & 0 & 0 & 1 \\ 16 & 0 & 1 & 1 \\ 19 & 17 \\ \end{array} $	$\begin{array}{c} 9 \\ 15 \\ 22 \\ 0 \\ 0 \\ 0 \\ 0 \\ 0 \\ 0 \\ 0 \\ 0 \\ $	$\begin{array}{c} 11 \\ 18 \\ 26 \\ 33 \\ 39 \\ 44 \\ 40 \end{array}$	$\begin{array}{c} 3 & 1 \\ 9 & 8 & 0 \\ 16 & 8 & 0 \\ 24 & 8 & 0 \\ 0 & 0 & 0 & 0 \\ 0 & 0 & 0 & 0 \\ 0 & 0 &$			

© 2016 Glenair, Inc • 1211 Air Way, Glendale, CA 91201 • 818-247-6000 • www.glenair.com • Series 89 Nanominiature Catalog U.S. CAGE code 06324/0CA77 • Dimensions in Inches (millimeters) are subject to change without notice.





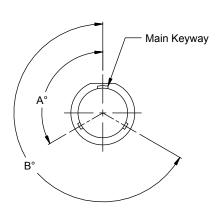
Dimensions



NOTES:

- 1. Material/finish
 - Shell/spanner nut/backshell see part number breakdown
 - Insulator LCP/na
 - Socket contacts gold alloy
 - O-rings fluorosilicone/na
 - Internal latching spring stainless steel/ gold plate

Keyway Positions					
Size	Polarization	A°	B°		
1-4	N	150	210		
	А	75	210		
1-7	N	95	230		
	A	140	275		
2-19	N	150	210		
	A	75	210		
3-37	N	150	210		
	A	75	210		
4-44	N	150	210		
	A	75	210		
4 55	N	95	230		
4-55	A	140	275		



B