



Super G55 Series connectors

G55 A1 ATTACHABLE CABLE CONNECTOR PLUG (CCP)



SuperG55™ - How To Order							
Sample Part Number		G55A1	-1508	-0000			
Series	SuperG55™ = under dry-mate, long version attachable						
Shell Shell Size/Insert See shell size/insert (page 38)		arrangements					
Overall Length	In feet (0000 = no ca	ble, 0001 = on	e foot, etc.)	•			
Potting Boot	PB = potting boot; omit for none. Not required if used for OFR1						
Material Option	Omit for stainless ste B = brass coupling n		PK = peek See materi				

G55 01 STRAIGHT OVERMOLDED, CABLE PLUG (CCP)



SuperG55™ - How To Order							
Sample Part Number	G5501	-1508	-0004				
Series	SuperG55™ = underwater dry-mate, straight overmolded CCP						
Shell Size/Insert Arrangement	See shell size/insert (page 38)	See shell size / insert arrangements (page 38)					
Cable Length	In feet (0001 = one fo	oot, 0002 = two	feet etc.)				
Inch Increments	3, 6 or 9 inches; omit	for whole feet I	engths				
Material Option		mit for stainless steel PK = peek coupling nut and barrel = brass coupling nut and barrel See material options on page 40					
Back-to-Back	B2B = back-to-back; omit if not required						

G55 R1 RIGHT ANGLE OVERMOLDED, CABLE CONNECTOR PLUG (CCP)



SuperG55™ - How To Order							
Sample Part Numb	er	G55R1	-1508	-0004			
Series	SuperG55™ = underwater dry-mate, right angle overmolded CCP						
Shell Size/Insert Arrangement	See shell size / insert arrang	see shell size / insert arrangements (page 38)					
Cable Length	In feet (0001 = one foot, 00	In feet (0001 = one foot, 0002 = two feet etc.)					
Inch Increments	3, 6 or 9 inches; omit for wh	nole feet lei	ngths				
Material Option	Omit for stainless steel B = brass coupling nut and	PK = peek coupling nut and barrel nd barrel See material options on page 40					
Back-to-Back	B2B = back-to-back; omit if	B2B = back-to-back; omit if not required					





Super G55 Series connectors

G55 OF1 STRAIGHT OIL-FILLED CABLE CONNECTOR PLUG (CCP)



SuperG55™ - How To Order							
Sample Part Number G550F1 -1508 -0010							
Series	SuperG55™ = Underwate straight oil-filled CCP	r dry-mate,					
Shell Size/Insert Arrangement	See shell size/insert arran	See shell size / insert arrangements (page 40)					
Overall Length	In feet (0000 = no cable, no hose 0001 = one foot, etc.)						
Back-to-Back*	B2B = back-to-back (min.	7ft hose length);	omit if not r	equired			

^{*}Consult factory for additional back-to-back options

G55 OFR1 RIGHT ANGLE OIL-FILLED CABLE CONNECTOR PLUG (CCP)



SuperG55™ - How To Order							
Sample Part Numbe	r	G550FR1	-1508	-0010			
Series	SuperG55™ = Underwate right angle oil-filled CCP	er dry-mate,					
Shell Size/Insert Arrangement	See shell size/insert arrar	See shell size/insert arrangements (page 40)					
Overall Length	In feet ($0000 = \text{no cable}$, i	In feet (0000 = no cable, no hose 0001 = one foot, etc.)					
Back-to-Back*	B2B = back-to-back (min.	B2B = back-to-back (min. 7ft hose length); omit if not required					

^{*}Consult factory for additional back-to-back options

G55 06 FLANGE CONNECTOR RECEPTACLE (FCR)



SuperG55™ - How To Order								
Sample Part Number		G5506	-2013	-0004				
Series	SuperG55™ = underwater connector receptacle (FCR)							
Shell Size/Insert Arrangement	See shell size / insert arrang	gements (page 40)						
Cable Length	In feet (0001 = 1 foot, 0004 = 4 feet, standard length)							
Material Option	Omit for stainless steel B = brass coupling nut and			g nut and k ns on page				





Super G55 Series connectors

G55 07 BULKHEAD CONNECTOR RECEPTACLE (BCR)



SuperG55™ - How To Order							
Sample Part Number		G550	7	-1508	-0004		
Series	SuperG55™ = underwater bulkhead connector recept						
Shell Size/Insert Arrangement	See shell size/insert arrang	See shell size/insert arrangements (page 38)					
Cable Length	In feet (0001 = 1 foot, 000 4	In feet (0001 = 1 foot, 0004 = 4 feet, standard length)					
Material Option	Omit for stainless steel B = brass coupling nut and				nut and ba s on page 4		

G55 A2 ATTACHABLE CABLE CONNECTOR RECEPTACLE (CCR)



SuperG55™ - How To Order							
Sample Part Number		G55A2	-1508	-0000			
Series	SuperG55™ = underwater attachable cable connector (CCR)						
Shell Size/Insert Arrangement	See shell size / insert arrang	See shell size / insert arrangements (page 38)					
Cable Length	In feet (0000 = no cable, 0 0	In feet (0000 = no cable, 0001 = one foot, etc.)					
Material Option	Omit for stainless steel B = brass coupling nut and			g nut and k ns on page			

^{*}Currently only 1504, 1506, 1508, 2013, 2021 & 2420 insert arrangements are available.

G55 02 STRAIGHT OVERMOLDED CABLE CONNECTOR RECEPTACLE (CCR)



SuperG55™ - How To Order							
Sample Part Numb	oer G55	02	-1508	-0004			
Series	SuperG55™ = underwater dry-ma straight overmolded CCR	te,					
Shell Size/Insert Arrangement	See shell size / insert arrangement	See shell size/insert arrangements (page 38)					
Cable Length	In feet (0001 = one foot, 0002 = t	In feet (0001 = one foot, 0002 = two feet etc.)					
Inch Increments	3, 6 or 9 inches; omit for whole fe	et ler	ngths		•		
Material Option	Omit for stainless steel B = brass coupling nut and barrel						
Back-to-Back	B2B = back-to-back; omit if not re	B2B = back-to-back; omit if not required					





Super G55 Series connectors

G55 R2 RIGHT ANGLE OVERMOLDED CABLE CONNECTOR RECEPTACLE (CCR)



SuperG55™ - How To Order							
Sample Part Numbe	G55R	12	-1508	-0004			
Series	SuperG55™ = underwater dry-mat right angle overmolded CCR	e,					
Shell Size/Insert Arrangement	See shell size/insert arrangements	See shell size / insert arrangements (page 40)					
Cable Length	In feet (0001 = one foot, 0002 = tw	In feet (0001 = one foot, 0002 = two feet etc.)					
Inch Increments	3, 6 or 9 inches; omit for whole feet	: len	gths				
Material Option	Omit for stainless steel B = brass coupling nut and barrel PK = peek coupling nut and barrel See material options on page 37						
Back-to-Back	B2B = back-to-back; omit if not req	uire	d				

G55 OF2 STRAIGHT OIL-FILLED CABLE CONNECTOR RECEPTACLE (CCR)



SuperG55™ - How To Order								
Sample Part Number		G550F2	-1508	-0010				
Series	SuperG55™ = Underwater dry-mate, straight oil-filled CCR							
Shell Size/Insert Arrangement*	See shell size / insert arran	See shell size / insert arrangements (page 40)						
Overall Length	In feet (0000 = no cable, no hose, 0001 = one foot, etc.)							
Back-to-Back** B2B = back-to-back (min. 7ft hose length); omit if not required								

^{*}Currently only 1504, 1506, 1508, 2013, 2021, and 2420 insert arrangements are available

G55 OFR2 RIGHT ANGLE OIL-FILLED CABLE CONNECTOR RECEPTACLE (CCR)



	SuperG55™ - How To Order							
Sample Part Numbe	r	G550FR2	-1508	-0010				
Series	SuperG55™ = Underwateright angle oil-filled CCR	er dry-mate,						
Shell Size/Insert Arrangement*	See shell size/insert arra	ee shell size/insert arrangements (page 40)						
Overall Length	In feet (0000 = no cable,	In feet (0000 = no cable, no hose, 0001 = one foot, etc.)						
Back-to-Back*	B2B = back-to-back (min	. 7ft hose length	n); omit if no	t required				

^{*}Currently only 1504, 1506, 1508, 2013, 2021, and 2420 insert arrangements are available

^{**}Consult factory for additional back-to-back options

^{**}Consult factory for additional back-to-back options





Super G55 Series connectors

G55 D1 DUMMY SEALING PLUG (DSP)



SuperG55™ - How To Order							
Sample Part Number		G55D1	-1508	-0000			
Series	SuperG55™ = dummy sealin	SuperG55™ = dummy sealing plug (DSP)					
Shell Size/Insert Arrangement	See shell size/insert arrangements (page 38)						
Cable Length	0000 = no cable						
Material Option	PK = peek coupling nut and barrel See material options on page 40						

G55 D2 DUMMY SEALING RECEPTACLE (DSR)



SuperG55™ - How To Order								
Sample Part Number		G55D2	-1508	-0000				
Series	SuperG55™ = dummy sea (DSR)							
Shell Size/Insert Arrangement	See shell size/insert arran)						
Cable Length	0000 = no cable							
Material Option	Omit for stainless steel B = brass coupling nut and barrel PK = peek coupling nut and barrel See material options on page 40							

G55 M1 SOCKET TO SOCKET (CCP)



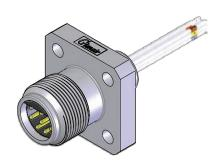
SuperG55™ - How To Order							
Sample Part Number		G55M1	-1508	-0001			
Series	SuperG55™ = underwater dry-mate, back-to-back socket CCP						
Shell Size/Insert Arrangement	See shell size / insert arrangements (page 38)						
Cable Length	In feet (0000 = no cable, 0001 = one foot, etc.)						
Material Option	Omit for stainless steel PK = peek coupling nut and barrel See material options on page 40						





Super G55 Series custom connectors

G55 06 FLANGE CONNECTOR RECEPTACLE (FCR) WITH EARTH LEAD



SuperG55™ - How To Order							
Sample Part Number		G5506	-1508	-0004	-EL		
Series	SuperG55™ = underwater dry-mate, FCR with earth lead						
Shell Size/Insert Arrangement	See shell size/insert arrangements (page 40)						
Cable Length	In feet (0001 = 1 foot, 0004 = 4 feet, standard length)						
Earth Lead	EL = earth lead (ground)						
Material Option	T = titanium; omit for stair	nless steel					

G55 07 BULKHEAD CONNECTOR RECEPTACLE (BCR) WITH EARTH LEAD



SuperG55™ - How To Order							
Sample Part Number	•	G5507	-1508	-0004	-EL		
Series	SuperG55™ = underwater of with earth lead	dry-mate, BCR					
Shell Size/Insert Arrangement	See shell size / insert arrangements (page 40)						
Cable Length	n feet (0001 = 1 foot, 0004 = 4 feet, standard length)						
Earthing Lead	EL = earth lead (ground)						
Material Option	T = titanium; omit for stainl	ess steel				-	

G55 06IF FLANGE CONNECTOR RECEPTACLE (FCR) WITH INDEXABLE FLANGE



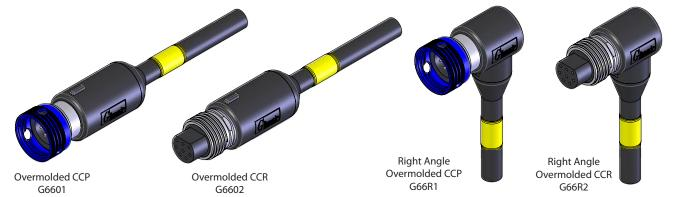
SuperG55™ - How To Order								
Sample Part Number		G5506IF	-1508	-0004				
Series	SuperG55™ = underwater dry-mate, flange connector receptacle (FCR) with indexable flange							
Shell Size/Insert Arrangement	See shell size/insert arrangements (page 40)							
Cable Length	In feet (0001 = 1 foot, 0004 = 4 feet, standard length)							
Material Option	Omit for stainless steel B = brass coupling nut and barrel See material options on page 37							





Super G66 reverse-gender connectors

G66 OVERMOLDED CABLE CONNECTOR PLUGS AND RECEPTACLES



G66 OIL-FILLED CABLE CONNECTOR PLUGS AND RECEPTACLES



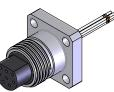
G66 CABLE CONNECTOR PLUGS AND BULKHEAD, FLANGE AND CABLE CONNECTOR RECEPTACLES



Cable Connector Plug



Bulkhead Connector Receptacle



Flange Connector Receptacle G6606



Cable Connector Receptacle

DUMMY SEALING PLUG AND RECEPTACLE



Dummy Sealing Receptacle G66D2



Dummy Sealing Plug G66D1

INSERT ARRANGEMENTS





Additional insert arrangements can be engineered, contact factory

G66A1	G6607	G6606		G66A2			
COMING SOON: SuperG66™ - Consult factory for availability							
Sample Part Number	G66A1	-2008	-0000				
Series	SuperG66™ = underwater dry-mate, cable connector plug (CCP)						
Shell Size/Insert Arrangement	See shell size/ins (page 38)	ert arrangements					
Cable Length	0000 = no cable; specified lengths						
Material Option	Omit for stainless steel PK = peek coupling nut and barrel B = brass coupling nut and barrel Reference material options on page 40						
Potting Boot	PB = potting boot; omit if not required. Not required if changed to OFR1				to OFR1		